

SCIENCE | ENGINEERING | TECHNOLOGY

e-ISSN: 2319-8753 | p-ISSN: 2347-6710

EDIA

INTERNATIONAL JOURNAL OF INNOVATIVE RESEARCH

IN SCIENCE | ENGINEERING | TECHNOLOGY

Volume 11, Issue 11, November 2022

INTERNATIONAL STANDARD SERIAL NUMBER INDIA

Impact Factor: 8.118

9940 572 462

6381 907 438

 \bigcirc



| e-ISSN: 2319-8753, p-ISSN: 2347-6710| <u>www.ijirset.com</u> | Impact Factor: 8.118|



Volume 11, Issue 11, November 2022

| DOI:10.15680/IJIRSET.2022.1111030 |

A Review of Machine Learning Techniques in Power System Security Stability

EENA AGRAWAL^{1*}, SHOYAB ALI², and PRAMOD SHARMA.³

^{1,2,3}Regional College for Education Research Technology, Rajasthan, India

*Corresponding author

ABSTRACT Power demand is increasing exponentially as nonlinear loads are used on a daily basis. The assessment of power system security is very important for the first identification and detection of problems due to voltage instability, power quality disturbance through the complex network of power system, as the need for maintaining power quality and energy market is prominently raised, so in order to reliable and safe functioning of power system, the early detection and identification of problems caused by voltage instability and power quality disturbances has been be solved for the PS security in the complex power network. Nowadays, integrating machine learning technologies with massive amounts of real-time data efficiently improves power system resilience and ensures efficient or secure power system operation. With their learning capabilities, pattern recognition, and high-speed, machine learning algorithms provide a viable strategy for power system security. Various machine learning approaches for power system security and stability are discussed in this review study.

KEYWORDS: T.S.A (Transient Stability Assessment), R.L. (Reinforcement Learning), D.R.L. (Deep Reinforcement Learning), P.S.S. (Power System Security), M.L.T. (Machine Learning Technique), P.M.U. (Phase Measurement unit), O.L.T.C. (On-load Tap Changer).

I. INTRODUCTION

The power system is a global nexus lattice made up of three major components: (i) generating system, (ii) transmission system, and (iii) distribution system. The study of power systems necessitated numerous engineering examinations. The preeminent aim of the power system is to be systematic, authentic, reliable, efficient, safe and guarded under the two abnormal and normal circumstances. Power system efficiency, reliability subdue how productive and potentially or securely power conveys and utilization of the electrical module in power system matrix. The electrical utility sector is likely the world's largest and most complicated industry, and as a result, power engineering, in particular, has tremendously complex and demanding problems in designing future power systems to provide rising amounts of electrical energy [1]. As growing the energy bid compels the functioning of power system. These instabilities give rise to power outages, failures and malfunctioning of equipment and threatening to the power system security. Widespread power system constitutes numerous exertions, contingencies as ability to continue the normal state in spite of failure of networks, stability failure that faced by energy shareholders who have struggle in cracking the network definitively [2]-

[4]. Failures takes place due to the unforeseen energy requirements that forces the generation and transmission capabilities beyond the limits, unexpected fluctuation in magnitude of the power system parameters from their particular grading. Power engineer has to focus on sustained evaluating and finding the uncertainty occurs in uniformity of power system [5]. Because various works such as industrial, economic, and political are tied to the national power system, the secure and unsecured functioning of the power system is the most important factor in the energy market to nurture, which is done by energy shareholders.

The transmission of power within the legal limit of voltages and power flow, even when variations can occur at the load side, is referred to as power system security. System security has three components to fulfil that are monitoring the data, analyzing the data and taking the corrective actions based on the present status of power system behavior [6]. The exclusive purpose of power system security is to be measure and withstand with the vulnerability to failures blackouts malfunctioning and then maintain the standard operation of power system. In order to sustain power system security there are some functions that taken into consideration: (i) to check whether all parameters are met inside the constraint



| e-ISSN: 2319-8753, p-ISSN: 2347-6710| <u>www.ijirset.com</u> | Impact Factor: 8.118|

Volume 11, Issue 11, November 2022

| DOI:10.15680/IJIRSET.2022.1111030 |

that helps to get the extreme level of security. In constraint normal, restorative, emergency, alert and uttermost emergency states are

provided to maintain the safety of power system. (ii) identify the variation in system parameters operating state. Mostly power system operates in normal state within the particular set limits or without any overloading conditions. But whenever there is any disturbance occurs as outages, blackouts in power system various techniques have been employed to control the power system contingency [7].

Contingency analysis take place to sustain the safe and reliable operation of power system in past decades. This process involves first selection of contingency then calculation of load flow after this identifies the outages area in system and then evaluate which security action has to take to eliminate the contingencies. Most approaches which are conventional or old techniques are based on numerical computation, statistical method detection, analyses the data and physical modelling provides a major challenge to handle the complex power system monitoring and stability since ages. Basically, this process gods step by step to detect and take back the normal state of power system from disturbance results in computationally botched high-priced and time-consuming causes difficulties happened in order to completing the need of complex network in power system. Since real time computation are not capable enough to scale the condition of power system that make resistant to use conventional methodology. Even if with the large availability of data make it difficult to operators of control center to consider corrective actions to prevent or identifies the faults

[8]. Operations of power system to provide the security are perennially being rejuvenated throughout the days and with the renewal benefactions of techniques it is much reliable, efficient or safer transmission of power to users with right security and stability. The need for first monitoring, well-reliable, protective, automatic and advanced security models for current power system becomes the most vital measures these days against power system outages and failures.

In today's measures, machine learning methods has been rigorously used for monitoring and analyzing the power system security [9]. Machine learning methods applied to planning in power system includes forecasting, detection of issues occurring in power system, stability assessment control and restore ration. In machine learning with the help of historical data used as input, renewable data that is output values has been measures in the same way as human does with growing accuracy. Various machine learning techniques as traditional machine learning artificial neural network (ANN), deep learning (DL) supervised learning, enforcement learning, with application as pattern recognition, learning capabilities and increase speed performance helps to classify the detection and production of the failure, problems, vulnerable conditions etc. for power system security (1994) [10]. Machine learning with various techniques and methods have the capacity to resolve complex and modern power system contingency. Compared to the traditional method machine learning techniques are less time consuming, faster, easier, organized, powerful and reliable to deploy in Power System security classification and take decision according to corrective measures in Power System.

II. POWER SYSTEM SECURITY AND STABILITY

This part focused on stability and security of power system, as well as how to conduct a security assessment.

A. CLASSIFICATION ON SECURITY OF POWER SYSTEM

Despite the ever-changing environment, a decision must be made in regard to maintain a reliable and cost-effective service for the design and operation of the electrical power system. Agreements are created for planning purposes in order to weigh the expense of investment vs the assurance of future operations. During the operational stage, our planned and generation is shut down for maintenance in order to reduce operational costs by reducing the likelihood of interruptions. In the line, the operator must account for unanticipated events by making adjustments to the system's controls and topologies, ensuring that the system is capable of dealing with future disruptions and so increasing the economy. Security evaluation describes a power system's ability to withstand disturbance while maintaining a suitable working state. A disturbance, in terms of changing system parameters or structure, could be a planned or unforeseen event, such as a transmission or generation equipment blackout for a significant shift in system loading [11]. This paper, we will focus on security issues such as huge disturbances, which are exceedingly unusual to occur, but their repercussions can be extremely dangerous, resulting in the system's entire blackout. There are three levels of security assessment that the electricity system can rely on.



| e-ISSN: 2319-8753, p-ISSN: 2347-6710| <u>www.ijirset.com</u> | Impact Factor: 8.118|

Volume 11, Issue 11, November 2022

| DOI:10.15680/IJIRSET.2022.1111030 |

1) PREVENTIVE SECURITY ASSESSMENT

The question of whether a system and its normal state will be able to withstand every probable oscillation, and if not, in preventive security assessment, the question of how can a preventative control approach move the system state into a secure operating reason by altering system controls and topologies arises. Predicting future disruptions is challenging, therefore preventive security assessments try to strike a compromise between reducing the likelihood of losing unity and operating costs. Determining multiple security margins in relation to critical system parameters is exciting in order to withstand the already defined scenarios the system's ability with yes or no type information.

2) EMERGENCY STATE

By tracking an actual disturbance establishment, emergency state detection seeks to determine whether the system is on the verge of collapsing. When response time is crucial, this is a simply generalized calculation that involves relatively common circumstances, and economic considerations take a back seat. The purpose of corrective control is to take action as soon as possible in order to avoid service outages that are either partial or total. Most emergency control actions, such as generating rejections and corrective switching, are anticipated beforehand so during the operational design stage or during routine operations during the preventative mode security evaluation [17]. In addition to the quickest communication systems, an essential part of corrective control action can be performed in real time based on real-time information prior to the advent of a disturbance state, and the system is built in such a way that a perturbation is rapidly detected. Finally, if both emergency control and preventative state are failed to return the system parameter back to its in-equality constant, an automatic local protective device will kick in to protect power system components that are operating in hazardous conditions from severe damage. For avert system islanding and partial or complete outages caused by the upheaval, just need some relaxation.

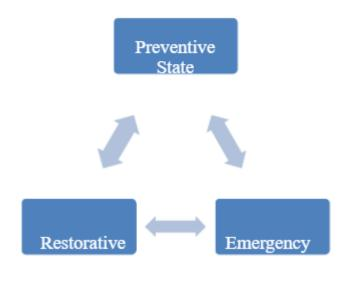


FIGURE 1. Classification of PSS

3) RESTORATIVE MODE

The system enters a restorative mode, in which the operator must reduce the amount of energy that is not delivered involves resynchronizing lost generation as quickly as feasible and optimizing for interrupted burden. Expert system technology and simulation software are useful tools to aid the operator in this instance.

B. CLASSIFICATION ON STABILITY OF POWER SYSTEM

A power system's capability, also known as synchronous stability, to reestablish its synchronism state after being disrupted by fluid switching and transients is referred to as synchronous stability. To comprehend the system's stability limit, which is defined as the maximum power that can flow through a specific area of the system when a line



| e-ISSN: 2319-8753, p-ISSN: 2347-6710| <u>www.ijirset.com</u> | Impact Factor: 8.118|

Volume 11, Issue 11, November 2022

| DOI:10.15680/IJIRSET.2022.1111030 |

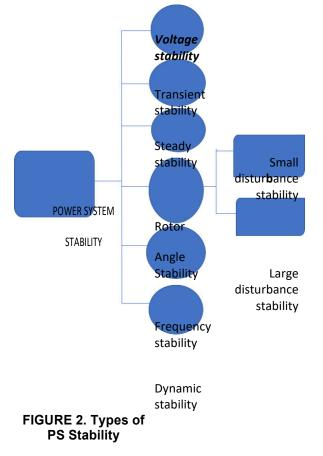
disturbance occurs, it must be considered. The nature of the disturbance determines which types of power system stability exist [12].

1) STEADY STATE STABILITY

The ability of the power system to return to a stable configuration after a tiny disruption, for example, typical load fluctuations or automated voltage regulator action, even in very sluggish as well as moderate power fluctuations, has been termed as steady state stability. When the power flowing via a circuit exceeds the maximum allowable power limit, a machine or group of machines may cease to operate in synchronism, causing more disruption. In this situation, the steady state stability limit must be considered without compromising the circuit's integrity or causing additional losses.

2) TRANSIENT STABILITY

The capability of an electricity system to maintain a consistent state after a substantial perturbation in the channel, which including switching operations, line faults, or losses due to stimulation, has been termed as transient system stability. The system's transient stability ensures maximal power flow over the network without sacrificing stability over a sustained period of disturbance [16].



3) DYNAMICS TABILITY

Automatically monitored mechanisms deliver counterfeit steadiness to such an external entity with only 10-30 seconds with a little interruption in dynamic stability of power systems [13].



| e-ISSN: 2319-8753, p-ISSN: 2347-6710| <u>www.ijirset.com</u> | Impact Factor: 8.118|

Volume 11, Issue 11, November 2022

| DOI:10.15680/LJIRSET.2022.1111030 |

4) ROTOR ANGLE STABILITY

Angle of the rotor Whenever a power system being interrupted, its stability refers to the system's ability to maintain synchronism. Whether any instability arises, the rotor angle of such a generator is controlled by matching the electromagnetic torque imparted to the generator electrical energy output and the mechanical torque owing to the incoming mechanical power throughout a prime cause, and retaining in synchronism ensures that certain generators evaluated would have the precise electromagnetic torque corresponding to the mechanical torque in the reverse direction.

i. Small disturbance or small angle stability:

The capacity of a power system to maintain synchronism when subjected to tiny disturbances such as switching small loads, line tripping, and so on is known as small disturbance or small angle stability. It will be simple to examine the rotor angle stability of a given system if the disturbance is minimal enough that the nonlinear power system may be approximated as a linear system. There are two types of tiny disturbance instability: non oscillatory and oscillatory. In non-oscillatory instability, the generator's rotor angle keeps growing, but in oscillator stability, the rotor angle oscillates with increasing magnitude.

ii. Large disturbance and transient angle stability:

The ability of the power system to maintain synchronism when it is subjected to significant disturbances such as large load switching on or off, large generator tripping, and so on. The large effect of generator rotor angles will result from the large disturbance power system, which cannot be analyzed using linear representations.

5) FREQUENCY STABILITY

The analysis of frequency has indeed been alluded to as power grid frequency consistency, which alludes to preserving the examination of frequency amid disruptions between generation and load. It ensures that system generation on the road is synchronized with the least amount of loss. Frequency stability can result in frequency swings that quadruple the number of producing units for loads, and device activation times could fluctuate from a fraction of a second to several minutes, so consequently frequency stability could be a short-term or long-term occurrence. Due to the huge frequency deviation, significant fluctuations in CE and voltage magnitude have occurred, and each component of the power system, including transformers, transmission lines, and prime mover generators, has suffered as a result of the frequency instability.

6) VOLTAGE STABILITY

When a power system is subjected to a disturbance such as voltage fluctuation due to fast switching devices, voltage stability is defined as the ability of the power system to maintain a steady state bolted is at all system buses. If the disturbance is very large, it is defined as large disturbance only stability, and if the disturbance is small, it is defined as small disturbance voltage stability [14]. The system's voltage stability is determined by the balance of reactive power demand and generation.

C. ANALYSIS OF POWER SYSTEM SECURITY AND STABILITY

There are a variety of numerical methods that can be used to determine which model analytical model power system is the most accurate. Some models are based on power system dynamics simulation packages, while others are based on simplified models and techniques, but all have the same goal of representing relevant system features for the study of specific problems. There are several methods whose validity



| e-ISSN: 2319-8753, p-ISSN: 2347-6710| <u>www.ijirset.com</u> | Impact Factor: 8.118|

Volume 11, Issue 11, November 2022

| DOI:10.15680/IJIRSET.2022.1111030 |

may be restricted to some particular class of power systems that are being used after. Fig 2.3 depicts about the methods of power system security assessment.

1) TRANSIENT SECURITY ASSESSMENT

By parallel to machine classification techniques, classical mechanisms enabling transient stability assessment encompass short-term time domain modelling or step-by-step strategy; plus, explicit algorithm relies on the Lyapunov approach. [18] Due to the massive amount of data required, traditional TSA approaches are computationally ineffective when dealing with large-scale modern power systems.

ANALYTICAL TOOLS

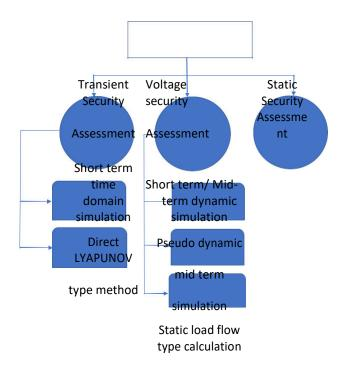


FIGURE 3. Constituents of PSS Assessment

Earlier TSA methods, which including time domain emulation and transient energy function, remain computationally expensive which may not be responsive to the demands of sophisticated legitimate TSA leveraging big quantities of information gathered at incredible velocities. MLT, RL, DL, and DRL tactics have just become progressively prevalent as a function of this. These methods have been extensively used in recent research focusing on power system control issues, such as TSA studies. Unlike previous techniques, innovative algorithms effectively acquire significant amounts of PMU data, interpret them, and

categorize the system's convergence criteria correspondingly. [20] demonstrated great potential of a machine learning algorithms to extend, signaling that a well-trained data-based framework can reliably predict resilience. MLTs such as SVM, KNN, DT, Bayesian, and many others have been effectively implemented for TSA categorization throughout the literature.

i. Short term time domain simulation:

The generic power system paradigm is a blend of algebraic differential and highly nonlinear equations with 1000 random variable for the actual system. Some people behave in discrete time, whereas others behave in continuous time. Mathematical analysis has been used to overcome these types

| e-ISSN: 2319-8753, p-ISSN: 2347-6710| <u>www.ijirset.com</u> | Impact Factor: 8.118|

Volume 11, Issue 11, November 2022

| DOI:10.15680/IJIRSET.2022.1111030 |

of system stability issues. The time domain technique considers the simulation of the system's during and post-fault behavior, as well as its dynamic performance, in order to find stability for a specific disturbance. The simulation begins with the system in its pre-fall state, and for a few seconds, we monitor the status of electromechanical angular and voltage swings, enabling us to estimate stability. Although the practical criteria vary through one utility to another, unstable functioning can lead to significant voltage and frequency discrepancies, necessitating modelling for the protection devices' default operating states in order to achieve the stability margins. Several industrial time domain simulation software, such as fixed integration step variable step simultaneously implicit technique and explicit harsh and solution methods, were used for system stability studies during these days. The fundamental advantage of using a time-domain simulation tool is the pleasure and effectiveness of the medal, which allows for the simplification and detail of power system models. Until now, we have used time-domain approaches for operation and planning, but these are quite time consuming, as a consequence of the enhanced CPU speed of elevated performance workstations, a single simulation using higher cognitive models can now be completed in a matter of minutes rather than an hour

ii. Direct Lyapunov method:

Direct methods have him to identify the stability domain their system lives without knowing any further integration of system trajectory. This kind of methods is to avoid the simulation of forceful trajectory and focus on the simulation of during for trajectory this helps to reduce the simulation time from several seconds to a fraction of seconds and this method also provides the stability margin without any computational cost. Many of these methods provide information about the instability and show where the generator might lose synchronism if it were to occur. This type of information could be useful in emergency situations. The direct method is useful for obtaining a comprehensive stability assessment in a short amount of time, this is mandatory for a single-time period scenario. However, a significant disadvantage of the direct technique is the difficulty in taking into consideration the true model of the generator, dynamic loads, Voltage and speed control, along with non - linear loads components. Newer meta - heuristics are being used which integrate somewhat generalpurpose computations with energy function evaluations, and these approaches will be successful in accounting for the primary transient stability related modelling impacts.

2) VOLTAGE SECURITY ASSESSMENT

The tools used to test voltage security range from pseudo dynamics to comprehensive short-term mid-term timedomain simulations to simple early static load flow estimates. However, due to recent issues with voltage security, transient stability investigations are no longer practical. One of the most difficult aspects of evaluating voltage scholar's minimum is that it is largely dependent on load dynamics for simulation, for which there are currently no viable technologies [15]. The majority of the load in the electricity system is made up of a huge number of small home and industrial customers that are connected to distribution networks, and owing to a lack of data, molding of these loads will be impossible. Because of the changeable nature of load in time and space, creating similar models is problematic.

i. Short – term/mid – term dynamic simulation:

Because we know that the time constant for Bolt collapse phenomena in walls is a few seconds to a few minutes, the variable integration step method has been applied with stuff system simulation capabilities for time dormant simulation for voltage stability research. Despite the fact that timedomain simulation is utilized as a reference tool, its utility is restricted due to the difficulties in establishing appropriate models and computing time in large-scale systems

ii. **Pseudo dynamic mid – term simulation:**

The automatic on load tap changer (OLTC) mechanism encompasses several voltage security vulnerabilities instead of rapid couplings between load and generation dynamics, which assists in the development of interactive modelling techniques to mimic the granular OLTC complexities while omitting the rapid and continual short-term transients. Only the basic mechanisms, such as machine excitation limits and secondary voltage or frequency control, being adequately emulated throughout the modeling, and dynamic properties with regard to the rapid phenomenon are investigated. With this type of method, induction and computation time, there is no limit to exposing the issues generated by fast dynamics and their connection to the slower ones. Fast simulation, including load power margin computation and emergency control applications, is required for online operation



| e-ISSN: 2319-8753, p-ISSN: 2347-6710| <u>www.ijirset.com</u> | Impact Factor: 8.118|

Volume 11, Issue 11, November 2022

| DOI:10.15680/LJIRSET.2022.1111030 |

iii. Static load-flow type calculation:

Within perspective of system implementation and designing or operation planning for security validation, numerous voltage securities procedures, such like solely static load flow type estimations, have indeed been devised. With the use of software like this, we can calculate maximum loading limits in the most efficient way possible, either sequentially or directly. With today's fantastic technologies, such as success, competition and optimization are being employed in an effective method to allow for contingency numeration to be done systematically within a few minutes. These are imprecise, and then in conjunction to these technologies for quicker screening and filtering of contingencies massive amounts of data sets, illness has been researched. There is an example of how to use first performance parameters computation to estimate the first contingency performance measure for any and all solitary breakdowns in the time it takes to compute one or two alternating current load flow calculations.

3) STEADY STATE SECURITY ASSESSMENT

There has been a serious issue about static security assessment in several utilities for many years. Thus, the static security evaluation has received a certain majority, but not all, of the instruments that have been employed, which incorporate streamlined performance indicators for contingency grading depending on the current load flow model [19]. In addition to effective bonding procedures and entire alternating current post content agency excellent flow of power, the static security assessment includes various corrective control programs. These numerous methods can be integrated to produce an efficient and satisfactory data set of screening tools for the planning engineer, as well as detailed security assessment models for online operations that aid assist operators in making decisions.

| e-ISSN: 2319-8753, p-ISSN: 2347-6710| <u>www.ijirset.com</u> | Impact Factor: 8.118|



||Volume 11, Issue 11, November 2022||

| DOI:10.15680/IJIRSET.2022.1111030 |

III. COMPARATIVE ANALYSIS OF MACHINE LEARNING TECHNIQUES

Various machine learning techniques with their brief summary is shown in below table.

Machine Learning Algorithm Techniques	Accuracy	Brief Summary About Techniques
		ELM is a machine learning algorithm that is both fast and reliable. The
		generalized single-layer
		feed-forward neural network (SLFN) [21] was given that name. It overcomes the
		slow training
		speed and over-fitting concerns of traditional neural network learning algorithms.
ELM	95.2%	Multiple rounds
	201270	and local minimization are avoided by the approach.
		A feed - forward neural network is an artificial neural network in which the nodes
		aren't ever
		coupled in a circular pattern. That form of neural network includes an input layer,
		hidden layers,
		and an output layer. It is the first and most rudimentary artificial neural network.
		[22]. The input
		data dictates the true performance of backpropagation on a particular task. The
FFBP	99.4%	back propagation
		approach can be extremely prone to noisy data when it comes to data extraction.
		It's a machine learning algorithm that's supervised. Both classification and
		regression problem
		statements can be solved using the approach. Its goal is to find all of a new
		unknown data point
		nearest neighbor in order to figure out what class it belongs to [23]. It's a method
		based on distance.
	0.0 %	KNN estimates the distance between all points in close vicinity to the unknown
KNN	90%	data and eliminates
		those with the smallest distances. As a result, it's sometimes called a distance-
		based algorithm.
		NNRW has addressed the issues that conventional ANNs and BP-based deep
		learning algorithms confront. The hidden weights and biases are arbitrarily chosen from a
		preset range and
		keep stagnate even during training process, whereas the weights between the
		hidden and output
		layers are calculated empirically through a non-iterative approach NNRW [24].
NNRW	99.2%	When compared to
		classical learning with global tuning, such as deep learning using BP-based
		approach, NNRW may
		produce a considerably faster training speed with acceptable accuracy. NNRW is
		also convenient
		to use, and its function approximation competence has been theoretically
		established.
		Twin Support Vector Machine is a binary classification technique that uses
		two nonparallel
		hyperplanes instead of a single hyperplane as in traditional Support Vector
		Machine to classify data
		instances. In comparison to a single complicated QPP computed by traditional
		SVM [25], it
TSVM	86.27%	produces two nonparallel hyperplanes by solving two simpler QPPs. TSVM

| e-ISSN: 2319-8753, p-ISSN: 2347-6710| <u>www.ijirset.com</u> | Impact Factor: 8.118|



Volume 11, Issue 11, November 2022

DOI:10.15680/IJIRSET.2022.1111030

Big each class in such a way that the data instances of each class are as close as feasible to their associated hyperplane and as far away from the other hyperplane as possible. Non-linear data sets are effectively handled with decision trees. A decision tree is a form of probability tree that allows you to make a decision on a given process. For classification and regression, Decision Trees (DTs) are a non-parametric supervised learning methe [26]. Decision and regression, Decision Trees (DTs) are a non-parametric supervised learning methe [26]. Decision and regression, Decision Trees (DTs) are a non-parametric supervised learning methe [26]. Decision DT 95.45% of action or a statistical probability analysis. It's used to break down difficult problems or branches. The goal decision rules from data attributes to develop a model that predict the value of a target variable. DBN A deep belief network (DBN) is a form of deep neural network composed up of numerous stages comprising of latent variables ("hidden units") that are connected between each other and not between units inside every layer, [27] Deep belief networks are deployed. Images video sequences, and motion-capture data are recognized, clustered, and generated. A continuous deep-belief network is a deep-belief network that accepts a continuous range of decimals instead of binary data. SVM 99% SVM 99% Pupperful machine learning technique support vector machine (SVM) that can perform linear and nonlinear classification, regression, and outlier identification [28]. It is beneficial since it produces trustworthy results even when there is limited data. If the algorithm is given a set of			
Bayesian Multiple Kerel 98.83% Yes Yes </td <td></td> <td></td> <td>creates hyperplanes for</td>			creates hyperplanes for
bits bits <td< td=""><td></td><td></td><td></td></td<>			
Non-linear data sets are effectively handled with decision trees. A decision tree is a form of probability tree that allows you to make a decision on a given process. For classification and regression, Decision Trees (DTs) are a non-parametric supervised learning methe [26]. Decision Trees (DTs) are a non-parametric supervised learning methe [26]. Decision Trees (DTs) are a non-parametric supervised learning methe [26]. Decision Trees (DTs) are a non-parametric supervised learning methe [26]. Decision Trees (DTs) are a non-parametric supervised learning methe [26]. Decision Trees (DTs) are a non-parametric supervised learning methe [26]. Decision Trees (DTs) are a non-parametric supervised learning methe [26]. Decision Trees (DTs) are a non-parametric supervised learning the value of a trans simple decision rules from data attributes to develop a model that predict he value of a arget variable. DBN 95.45% DBN 98.83% DBN 98.83% 98.83% Notion-capture data are recognized, clustered, and generated. A continuous deep-belief network that accepts a continuous range of decimals instead of binary data. A powerful machine learning technique support vector machine (SVM) that can perform linear and nonlinear classification, regression, and outlier identification [28]. It is beneficial since it produces SVM 99% SVM 99% SVM 99% Payneting set, it can generalize between two different classes. The SVM's primary role is to look for a hyperplane that can distinguish between the two classes. Kernel-based methods are built on the principle			
bit a form of probability tree that allows you to make a decision on a given process. For classification and regression, Decision Trees (DTs) are a non-parametric supervised learning methe [26]. Decision Tree analysis comprises creating a tree-shaped graphic to outline out such a form of a conton or a statistical probability analysis. It's used to break down difficult problems or branches. The goal is to learn simple decision rules from data attributes to develop a model that predict the value of a target variable. DBN 98.83% A deep belief network (DBN) is a form of deep neural network composed up of numerous stages comprising of latent variables ("hidden units") that are connected between each other and not between units inside every layer. [27] Deep belief networks are deployed. Images video sequences, and motion-capture data are recognized, clustered, and generated. A continuous deep-belief network that accepts a continuous range of decimals instead of binary data. SVM 99% A powerful machine learning technique support vector machine (SVM) that can perform linear and nonlinear classification, regression, and outlier identification [28]. It is beneficial since it produces trustworthy results even when there is limited data. If the algorithm is given a set of labelled data in the training set, it can generalize between two different classes. Kernel-based methods are built on the principle of learning a linear decision function (i.e., primary role is to look. for a hyperplane that can distinguish between the two classes. Bayesian Multiple Kerel 92.18% Kernel-based methods are built on the principe of learning a linear decision function in the feature space where data points are implicitly mapped to using a kernel function [29]. Th moost critical isus that influences the empi			
DT 95.45% probability tree that allows you to make a decision on a given process. For classification and regression, Decision Trees (DTs) are a non-parametric supervised learning methe [26]. Decision DT 95.45% rec analysis comprises creating a tree-shaped graphic to outline out such a form of action or a statistical probability analysis. It's used to break down difficult problems or branches. The goal is to learn simple decision rules from data attributes to develop a model that predict he value of a arrget variable. DBN 98.83% A deep belief network (DBN) is a form of deep neural network composed up of numerous stages comprising of latent variables ("hidden units") that are connected between each other and not between units inside every layer. [27] Deep belief networks are deployed. Images video sequences, and motion-capture data are recognized, clustered, and generated. A continuous deep-belief network that accepts a continuous range of decimals instead of binary data. SVM 99% A powerful machine learning technique support vector machine (SVM) that can perform linear and nonlinear classification, regression, and outlier identification [28]. It is beneficial since it produces for a hyperplane that can distinguish between the two classes. SVM 99% Kernel-based methods are built on the principle of learning a linear decision function in the feature space where data points are implicitly mapped to using a kernel function [29]. The most critical size is to look for a hyperplane that can distinguish between the two classes. Bayesian Multiple Kerel 92.18% Kernel-based methods are built on the principle of learning a linear decision function in t			
DT 95.45% classification and regression. Decision Trees (DTs) are a non-parametric supervised learning metho [26]. Decision ree analysis comprises creating a tree-shaped graphic to outline out such a form of action or a statistical probability analysis. It's used to break down difficult problems or branches. The goal is to learn simple decision rules from data attributes to develop a model that predict the value of a arget variable. DBN 98.83% A deep belief network (DBN) is a form of deep neural network composed up of numerous stages comprising of latent variables ("hidden units") that are connected between each other and not between units inside every layer. [27] Deep belief networks are deployed. Images video sequences, and motion-capture data are recognized, clustered, and generated. A continuous deep-belief network is just a deep-belief network that accepts a continuous range of decimals instead of binary data. SVM 99% A powerful machine learning technique support vector machine (SVM) that can perform linear and nonlinear classification, regression, and outlier identification [28]. It is beneficial since it produces trustworthy results even when there is limited data. If the algorithm is given a set of labelied data in the training set, it can generalize between two different classes. The SVM's primary role is to look for a hyperplane that can distinguish between the two classes. Bayesian Multiple Kerel Learning 92.18% Kernel-based methods are built on the principle of learning a linear decision function in the feature space where data points are implicitly mapped to using a kernel function [29]. Th moost critical seuse that influences the empirical performance of kernel-based algorithms is kernel selection (i.e., picking a functional form and its parameters)			
DT 95.45% regression, Decision Trees (DTs) are a non-parametric supervised learning method [26]. Decision DT 95.45% faction or a statistical probability analysis. It's used to break down difficult problems or branches. The goal is to learn simple decision rules from data attributes to develop a model that predict the value of a target variable. DBN 98.83% A deep belief network (DBN) is a form of deep neural network composed up of numerous stages comprising of latent variables ("hidden units") that are connected between each other and not between units inside every layer. [27] Deep belief networks are deployed. Images video sequences, and motion-capture data are recognized, clustered, and generated. A continuous deep-belief network that accepts a continuous range of decimals instead of binary data. SVM 99% A powerful machine learning technique support vector machine (SVM) that can perform linear and nonlinear classification, regression, and outlier identification [28]. It is beneficial since it produces rustworkly results even when there is limited data. If the algorithm is given a set of labelled data in the training set, it can generalize between two different classes. The SVM's primary role is to look for a hyperplane that can distinguish between the two classes. Bayesian Multiple Kerel 92.18% Kernel-based methods are built on the principle of learning a linear decision function in the feature space where data points are implicitly mapped to using a kernel function [29]. Th most critical issue that influences the empirical performance of kernel-based algorithms is errors validation technique. Bayesian Multiple Kerel 92.18% Fernel-based			
DT 95.45% [26]. Decision DT 95.45% 95.45% 95.45% 95.45% Statistical probability analysis. It's used to break down difficult problems or branches. The goal is to learn simple decision rules from data attributes to develop a model that predict the value of a target variable. A deep belief network (DBN) is a form of deep neural network composed up of numerous stages comprising of latent variables ("hidden units") that are connected between each other and not between units inside every layer. [27] Deep belief networks are deployed. Images video sequences, and motion-capture data are recognized, clustered, and generated. A continuous deep-belief network that accepts a continuous range of decimals instead of binary data. SVM 98.83% SVM 99% A powerful machine learning technique support vector machine (SVM) that can perform linear and nonlinear classification, regression, and outlier identification [28]. It is beneficial since it produces trustworthy results even when there is limited data. If the algorithm is given a set of labelied data in the training set, it can generalize between two different classes. The SVM's primary role is to look for a hyperplane that can distinguish between the two classes. Remei-based methods are built on the principle of learning a linear decision function in the feature space where data points are implicitly mapped to using a kernel function [29]. Th most critical issue that influences the empirical performance of kernel-based algorithms is space wavere data points are implicitly mapped to using a kernel function [29]. Th most critical issue that influences the empirical performance of kernel-based algorit			
DT 95.45% ree analysis comprises creating a tree-shaped graphic to outline out such a form of action or a statistical probability analysis. It's used to break down difficult problems or branches. The goal is to learn simple decision rules from data attributes to develop a model that predict the value of a arget variable. DBN A deep belief network (DBN) is a form of deep neural network composed up of numerous stages comprising of latent variables ("hidden units") that are connected between each other and not between units inside every layer. [27] Deep belief networks are deployed. Images video sequences, and motion-capture data are recognized, clustered, and generated. A continuous deep-belief network that accepts a continuous range of decimals instead of binary data. SVM 99% A powerful machine learning technique support vector machine (SVM) that can perform linear and nonlinear classification, regression, and outlier identification [28]. It is beneficial since it produces trustworthy results even when there is limited data. If the algorithm is given a set of labelled data in the training set, it can generalize between two different classes. Kernel-based methods are built on the principle of learning a linear decision function in the feature space where data points are implicitly mapped to using a kernel function [29]. Th most critical issue that influences the empirical performance of kernel-based algorithm is expertise there are alpoints are implicitly mapped to using a kernel function [29]. Th most critical issue that influences the empirical performance of kernel-based algorithms is expective. PDT is an experience and understanding technology which gathers expertise from a database Bayesian Multiple Kerel 92.18% PDT PDT is an experience and unde			
DT 95.45% of action or a statistical probability analysis. It's used to break down difficult problems or branches. The goal is to learn simple decision rules from data attributes to develop a model that predict the value of a rarget variable. A deep belief network (DBN) is a form of deep neural network composed up of numerous stages comprising of latent variables ("hidden units") that are connected between each other and not between units inside every layer. [27] Deep belief networks are deployed. Images video sequences, and motion-capture data are recognized, clustered, and generated. A continuous deep-belief network that accepts a continuous range of decimals instead of binary data. A powerful machine learning technique support vector machine (SVM) that can perform linear and nonlinear classification, regression, and outlier identification [28]. It is beneficial since it produces rustworthy results even when there is limited data. If the algorithm is given a set of labelled data in the training set, it can generalize between two different classes. The SVM's primary role is to look for a hyperplane that can distinguish between the two classes. SVM 99% Kernel-based methods are built on the principle of learning a linear decision function in the feature space where data points are implicitly mapped to using a kernel function [29]. Th most critical issue that influences the empirical performance of kernel-based algorithms is kernel selection (i.e., picking a functional form and its parameters), which is commonly done using a cross-validation technique. P2.18% PFDT is an experience and understanding technology which gathers expertise from a database Bayesian Multiple Kerel P2.18% PFDT is an experience and understa			
statistical probability analysis. It's used to break down difficult problems or branches. The goal is to learn simple decision rules from data attributes to develop a model that predict the value of a rarget variable. A deep belief network (DBN) is a form of deep neural network composed up of numerous stages comprising of latent variables ("hidden units") that are connected between each other and not between units inside every layer. [27] Deep belief networks are deployed. Images video sequences, and motion-capture data are recognized, clustered, and generated. A continuous deep-belief network that accepts a continuous range of decimals instead of binary data. SVM 98.83% SVM 99% A powerful machine learning technique support vector machine (SVM) that can perform linear and nonlinear classification, regression, and outlier identification [28]. It is beneficial since it produces trustworthy results even when there is limited data. If the algorithm is given a set of labelled data in the training set, it can generalize between two different classes. The SVM's primary role is to look for a hyperplane that can distinguish between the two classes. Bayesian Multiple Kerel 92.18% Learning POTI is an experience and understanding technology which gathers expertise from a database using the Decision Tree (DT) algorithm. The PFDT method is essentially a form of machine learning or artificial intelligence [30]. Mostly bulk of the DT's mechanisms			
Bayesian Multiple Kerel 92.18% Bayesian Multiple Kerel 92.18% Comparison Performance Comparison Performance Comparison Performance Bayesian Multiple Kerel 92.18% Performance Performance Performance <td< td=""><td>DT</td><td>95.45%</td><td></td></td<>	DT	95.45%	
Bayesian Multiple Kerel 92.18% Kernel-based methods are built on the feature space where data points are implicitly mapped to using a kernel function (29). The feature space where data points are implicitly mapped to using a kernel function (29). The section (i.e., picking a functional form and its parameters), which is commonly done using a cross-validation technique.			
Bayesian Multiple Kerel 92.18% PDI is a further the target specification in the feature space where data points are implicitly mapped to using a kernel function in the feature space where data points are implicitly mapped to using a kernel function in the feature space where data points are implicitly mapped to using a kernel function in the feature space where data points are implicitly mapped to using a kernel function in the feature space where data points are implicitly mapped to using a kernel function in the feature space where data points are implicitly mapped to using a kernel function in the feature space where data points are implicitly mapped to using a kernel function in the feature space where data points are implicitly mapped to using a kernel function in the feature space where data points are implicitly mapped to using a kernel function in the feature space where data points are implicitly mapped to using a kernel function in the feature space where data points are implicitly mapped to using a kernel function in the feature space where data points are implicitly mapped to using a kernel function in the feature space where data points are implicitly mapped to using a kernel function in the feature space where data points are implicitly mapped to using a kernel function in the feature space where data points are implicitly mapped to using a kernel function in the feature space where data points are implicitly mapped to using a kernel function in the feature space where data points are implicitly mapped to using a kernel function in the feature space where data points are implicitly mapped to using a kernel function in the feature space where data points are implicitly mapped to using a kernel function in the feature space where data points are implicitly mapped to using a kernel function function in the feature space where data points are implicitly mapped to using a kernel function function in the feature space where data points are imp			•
Bayesian Multiple Kerel 92.18% Kernel-based methods are built on the principle of learning a linear decision functional form and insting set, if can generalize between two distribution (29). The most critical instead are implicitly mapped to using a kernel function (29). The most critical instead are instead and instead are recognized at a set influences the end to be tween the twork is just a deep-belief network that accepts a continuous range of decimals instead of binary data. SVM 99% A powerful machine learning technique support vector machine (SVM) that can perform linear and nonlinear classification, regression, and outlier identification [28]. It is beneficial since it produces SVM 99% Final classification in the fraining set, it can generalize between two different classes. The SVM's primary role is to look for a hyperplane that can distinguish between the two classes. Bayesian Multiple Kerel 92.18% Kernel-based methods are built on the principle of learning a linear decision function in the feature space where data points are implicitly mapped to using a kernel function [29]. Th most critical issue that influences the empirical performance of kernel-based algorithms is kernel selection (i.e., picking a functional form and its parameters), which is commonly done using a cross-validation technique.			
A deep belief network (DBN) is a form of deep neural network composed up of numerous stages DBN 98.83% 98.83% 98.83% 98.83% 98.83% 98.83% 98.83% 98.83% 98.83% 98.83% 98.83% 98.83% 98.83% 99.9 98.83% 98.83% 98.83% 99.8 98.83% 99.8 and motion-capture data are recognized, clustered, and generated. A continuous deep-belief network that accepts a continuous range of decimals instead of binary data. A powerful machine learning technique support vector machine (SVM) that can perform linear and nonlinear classification, regression, and outlier identification [28]. It is beneficial since it produces rustworthy results even when there is limited data. If the algorithm is given a set of labelled data in the training set, it can generalize between two different classes. The SVM's primary role is to look for a hyperplane that can distinguish between the two classes. Kernel-based methods are built on the principle of learning a linear decision function in the feature space where data points are implicitly mapped to using a kernel function [29]. Th most critical issue that influences the empirical performance of kernel-based algorithms is kernel selection (i.e., picking a functional form and its parameters), which is commonly done using a cross-validation technique. 92.18% PFDT is an experience and understanding techno			
DBN 98.83% numerous stages comprising of latent variables ("hidden units") that are connected between each other and not between units inside every layer. [27] Deep belief networks are deployed. Images video sequences, and motion-capture data are recognized, clustered, and generated. A continuous deep-belief network is just a deep-belief network that accepts a continuous range of decimals instead of binary data. SVM 99% A powerful machine learning technique support vector machine (SVM) that can perform linear and nonlinear classification, regression, and outlier identification [28]. It is beneficial since it produces trustworthy results even when there is limited data. If the algorithm is given a set of labelled data in the training set, it can generalize between two different classes. The SVM's primary role is to look for a hyperplane that can distinguish between the two classes. Bayesian Multiple Kerel Learning 92.18% Kernel-based methods are built on the principle of learning a linear decision function in the feature space where data points are implicitly mapped to using a kernel function [29]. Th most critical issue that influences the empirical performance of kernel-based algorithms is kernel selection (i.e., picking a functional form and its parameters), which is commonly done using a cross-validation echnique. PFDT is an experience and understanding technology which gathers expertise from a database using the Decision Tree (DT) algorithm. The PFDT method is essentially a form of machine learning or artificial intelligence [30]. Mostly bulk of the DT's mechanisms			
DBN 98.83% comprising of latent variables ("hidden units") that are connected between each other and not between units inside every layer. [27] Deep belief networks are deployed. Images video sequences, and motion-capture data are recognized, clustered, and generated. A continuous deep-belief network is just a deep-belief network that accepts a continuous range of decimals instead of binary data. A powerful machine learning technique support vector machine (SVM) that can perform linear and nonlinear classification, regression, and outlier identification [28]. It is beneficial since it produces trustworthy results even when there is limited data. If the algorithm is given a set of labelled data in the training set, it can generalize between two different classes. The SVM's primary role is to look for a hyperplane that can distinguish between the two classes. Bayesian Multiple Kerel 92.18% Learning 92.18% PEDT is an experience and understanding technology which gathers expertise from a database using the Decision Tree (DT) algorithm. The PFDT method is essentially a form of machine learning or artificial intelligence [30]. Mostly bulk of the DT's mechanisms			
DBN 98.83% other and not between units inside every layer. [27] Deep belief networks are deployed. Images video sequences, and motion-capture data are recognized, clustered, and generated. A continuous deep-belief network is just a deep-belief network that accepts a continuous range of decimals instead of binary data. A powerful machine learning technique support vector machine (SVM) that can perform linear and nonlinear classification, regression, and outlier identification [28]. It is beneficial since it produces rustworthy results even when there is limited data. If the algorithm is given a set of labelled data in the training set, it can generalize between two different classes. The SVM's primary role is to look for a hyperplane that can distinguish between the two classes. Bayesian Multiple Kerel Learning 92.18% Kernel-based methods are built on the principle of learning a linear decision function in the feature space where data points are implicitly mapped to using a kernel function [29]. Th most critical issue that influences the empirical performance of kernel-based algorithms is kernel selection (i.e., picking a functional form and its parameters), which is commonly done using a cross-validation technique. PDT is an experience and understanding technology which gathers expertise from a database using the Decision Tree (DT) algorithm. The PFDT method is essentially a form of machine learning or artificial intelligence [30]. Mostly bulk of the DT's mechanisms			
DBN 98.83% between units inside every layer. [27] Deep belief networks are deployed. Images video sequences, and motion-capture data are recognized, clustered, and generated. A continuous deep-belief network is just a deep-belief network that accepts a continuous range of decimals instead of binary data. A powerful machine learning technique support vector machine (SVM) that can perform linear and nonlinear classification, regression, and outlier identification [28]. It is beneficial since it produces trustworthy results even when there is limited data. If the algorithm is given a set of labelled data in the training set, it can generalize between two different classes. The SVM's primary role is to look for a hyperplane that can distinguish between the two classes. Bayesian Multiple Kerel 92.18% Learning 92.18% PFDT is an experience and understanding technology which gathers expertise from a database using the Decision Tree (DT) algorithm. The PFDT method is essentially a form of machine learning or artificial intelligence [30]. Mostly bulk of the DT's mechanisms			
DBN 98.83% video sequences, and motion-capture data are recognized, clustered, and generated. A continuous deep-belief network is just a deep-belief network that accepts a continuous range of decimals instead of binary data. A powerful machine learning technique support vector machine (SVM) that can perform linear and nonlinear classification, regression, and outlier identification [28]. It is beneficial since it produces trustworthy results even when there is limited data. If the algorithm is given a set of labelled data in the training set, it can generalize between two different classes. The SVM's primary role is to look for a hyperplane that can distinguish between the two classes. Bayesian Multiple Kerel Learning 92.18% Fernel -based methods are built on the principle of learning a linear decision function in the feature space where data points are implicitly mapped to using a kernel function [29]. Th most critical issue that influences the empirical performance of kernel-based algorithms is kernel-based methods are built on the principle of learning a linear decision function in the feature space where data points are implicitly mapped to using a kernel function [29]. Th most critical issue that influences the empirical performance of kernel-based algorithms is kernel selection (i.e., picking a functional form and its parameters), which is commonly done using a cross-validation technique. PFDT is an experience and understanding technology which gathers expertise from a database using the Decision Tree (DT) algorithm. The PFDT method is essentially a form of machine learning or artificial intelligence [30]. Mostly bulk of the DT's mechanisms			
and motion-capture data are recognized, clustered, and generated. A continuous deep-belief network is just a deep-belief network that accepts a continuous range of decimals instead of binary data. A powerful machine learning technique support vector machine (SVM) that can perform linear and nonlinear classification, regression, and outlier identification [28]. It is beneficial since it produces trustworthy results even when there is limited data. If the algorithm is given a set of labelled data in the training set, it can generalize between two different classes. The SVM's primary role is to look for a hyperplane that can distinguish between the two classes. Kernel-based methods are built on the principle of learning a linear decision function in the feature space where data points are implicitly mapped to using a kernel function [29]. Th most critical issue that influences the empirical performance of kernel-based algorithms is kernel selection (i.e., picking a functional form and its parameters), which is commonly done using a cross-validation technique. PFDT is an experience and understanding technology which gathers expertise from a database using the Decision Tree (DT) algorithm. The PFDT method is essentially a form of machine learning or artificial intelligence [30]. Mostly bulk of the DT's mechanisms			between units inside every layer. [27] Deep belief networks are deployed. Images,
SVM 99% A powerful machine learning technique support vector machine (SVM) that can perform linear and nonlinear classification, regression, and outlier identification [28]. It is beneficial since it produces trustworthy results even when there is limited data. If the algorithm is given a set of labelled data in the training set, it can generalize between two different classes. The SVM's primary role is to look for a hyperplane that can distinguish between the two classes. Bayesian Multiple Kerel 92.18% Kernel-based methods are built on the principle of learning a linear decision function in the feature space where data points are implicitly mapped to using a kernel function [29]. Th most critical issue that influences the empirical performance of kernel-based algorithms is kernel selection (i.e., picking a functional form and its parameters), which is commonly done using a cross-validation technique. PFDT is an experience and understanding technology which gathers expertise from a database using the Decision Tree (DT) algorithm. The PFDT method is essentially a form of machine learning or artificial intelligence [30]. Mostly bulk of the DT's mechanisms	DBN	98.83%	video sequences,
Bayesian Multiple Kerel 92.18% Kernel-based methods are built on the feature space where data points are implicitly mapped to using a kernel function [29]. The most critical issue that influences the empirical performance of kernel-based algorithms is kernel selection (i.e., picking a functional form and its parameters), which is commonly done using a cross-validation technique. PDD PDD is an experience and understanding technology which gathers expertise from a database using the Decision Tree (DT) algorithm. The PFDT method is essentially a form of machine learning or artificial intelligence [30]. Mostly bulk of the DT's mechanisms			and motion-capture data are recognized, clustered, and generated. A
instead of binary data. A powerful machine learning technique support vector machine (SVM) that can perform linear and nonlinear classification, regression, and outlier identification [28]. It is beneficial since it produces SVM 99% 99% flabelled data in the training set, it can generalize between two different classes. The SVM's primary role is to look for a hyperplane that can distinguish between the two classes. Kernel-based methods are built on the principle of learning a linear decision function in the feature space where data points are implicitly mapped to using a kernel function [29]. Th most critical issue that influences the empirical performance of kernel-based algorithms is kernel selection (i.e., picking a functional form and its parameters), which is commonly done using a cross-validation technique. PFDT is an experience and understanding technology which gathers expertise from a database using the Decision Tree (DT) algorithm. The PFDT method is essentially a form of machine learning or artificial intelligence [30]. Mostly bulk of the DT's mechanisms			continuous deep-belief
data. A powerful machine learning technique support vector machine (SVM) that can perform linear and nonlinear classification, regression, and outlier identification [28]. It is beneficial since it produces trustworthy results even when there is limited data. If the algorithm is given a set of labelled data in the training set, it can generalize between two different classes. The SVM's primary role is to look for a hyperplane that can distinguish between the two classes. Bayesian Multiple Kerel 92.18% Kernel-based methods are built on the principle of learning a linear decision function in the feature space where data points are implicitly mapped to using a kernel function [29]. Th most critical issue that influences the empirical performance of kernel-based algorithms is kernel selection (i.e., picking a functional form and its parameters), which is commonly done using a cross-validation technique. PFDT is an experience and understanding technology which gathers expertise from a database using the Decision Tree (DT) algorithm. The PFDT method is essentially a form of machine learning or artificial intelligence [30]. Mostly bulk of the DT's mechanisms			network is just a deep-belief network that accepts a continuous range of decimals
A powerful machine learning technique support vector machine (SVM) that can perform linear and nonlinear classification, regression, and outlier identification [28]. It is beneficial since it produces trustworthy results even when there is limited data. If the algorithm is given a set of labelled data in the training set, it can generalize between two different classes. The SVM's primary role is to look for a hyperplane that can distinguish between the two classes. Bayesian Multiple Kerel 92.18% Learning 92.18% PFDT is an experience and understanding technology which gathers expertise from a database using the Decision Tree (DT) algorithm. The PFDT method is essentially a form of machine			instead of binary
SVM 99% of labelled data in the training set, it can generalize between two different classes. The SVM's primary role is to look for a hyperplane that can distinguish between the two classes. Bayesian Multiple Kerel 92.18% Kernel-based methods are built on the principle of learning a linear decision function (i.e., picking a functional form and its parameters), which is commonly done using a cross-validation technique. PFDT is an experience and understanding technology which gathers expertise from a database using the Decision Tree (DT) algorithm. The PFDT method is essentially a form of machine			data.
SVM99%nonlinear classification, regression, and outlier identification [28]. It is beneficial since it produces trustworthy results even when there is limited data. If the algorithm is given a set of labelled data in the training set, it can generalize between two different classes. The SVM's primary role is to look for a hyperplane that can distinguish between the two classes.Bayesian Multiple Kerel Learning92.18%Kernel-based methods are built on the principle of learning a linear decision function in the feature space where data points are implicitly mapped to using a kernel function [29]. Th most critical issue that influences the empirical performance of kernel-based algorithms is kernel selection (i.e., picking a functional form and its parameters), which is commonly done using a cross-validation technique.PFDT is an experience and understanding technology which gathers expertise from a database using the Decision Tree (DT) algorithm. The PFDT method is essentially a form of machine learning or artificial intelligence [30]. Mostly bulk of the DT's mechanisms			A powerful machine learning technique support vector machine (SVM) that can
SVM99%since it produces trustworthy results even when there is limited data. If the algorithm is given a set of labelled data in the training set, it can generalize between two different classes. The SVM's primary role is to look for a hyperplane that can distinguish between the two classes.Bayesian Multiple Kerel92.18%Kernel-based methods are built on the principle of learning a linear decision function in the feature space where data points are implicitly mapped to using a kernel function [29]. Th most critical issue that influences the empirical performance of kernel-based algorithms is kernel selection (i.e., picking a functional form and its parameters), which is commonly done using a cross-validation technique.PFDT is an experience and understanding technology which gathers expertise from a database using the Decision Tree (DT) algorithm. The PFDT method is essentially a form of machine learning or artificial intelligence [30]. Mostly bulk of the DT's mechanisms			perform linear and
SVM99%trustworthy results even when there is limited data. If the algorithm is given a set of labelled data in the training set, it can generalize between two different classes. The SVM's primary role is to look for a hyperplane that can distinguish between the two classes.Bayesian Multiple Kerel Learning92.18%Kernel-based methods are built on the principle of learning a linear decision function in the feature space where data points are implicitly mapped to using a kernel function [29]. Th most critical issue that influences the empirical performance of kernel-based algorithms is kernel selection (i.e., picking a functional form and its parameters), which is commonly done using a cross-validation technique.PFDT is an experience and understanding technology which gathers expertise from a database using the Decision Tree (DT) algorithm. The PFDT method is essentially a form of machine learning or artificial intelligence [30]. Mostly bulk of the DT's mechanisms			nonlinear classification, regression, and outlier identification [28]. It is beneficial
SVM 99% of labelled data in the training set, it can generalize between two different classes. The SVM's primary role is to look for a hyperplane that can distinguish between the two classes. Bayesian Multiple Kerel 92.18% Kernel-based methods are built on the principle of learning a linear decision function in the feature space where data points are implicitly mapped to using a kernel function [29]. Th most critical issue that influences the empirical performance of kernel-based algorithms is kernel selection (i.e., picking a functional form and its parameters), which is commonly done using a cross-validation technique. PFDT is an experience and understanding technology which gathers expertise from a database using the Decision Tree (DT) algorithm. The PFDT method is essentially a form of machine learning or artificial intelligence [30]. Mostly bulk of the DT's mechanisms			
the training set, it can generalize between two different classes. The SVM's primary role is to look for a hyperplane that can distinguish between the two classes.Kernel-based methods are built on the principle of learning a linear decision function in the feature space where data points are implicitly mapped to using a kernel function [29]. Th most critical issue that influences the empirical performance of kernel-based algorithms is kernel selection (i.e., picking a functional form and its parameters), which is commonly done using a cross-validation technique.PFDT is an experience and understanding technology which gathers expertise from a database using the Decision Tree (DT) algorithm. The PFDT method is essentially a form of machine learning or artificial intelligence [30]. Mostly bulk of the DT's mechanisms			trustworthy results even when there is limited data. If the algorithm is given a set
primary role is to look for a hyperplane that can distinguish between the two classes. Kernel-based methods are built on the principle of learning a linear decision function in the feature space where data points are implicitly mapped to using a kernel function [29]. Th most critical issue that influences the empirical performance of kernel-based algorithms is kernel selection (i.e., picking a functional form and its parameters), which is commonly done using a cross-validation technique. PFDT is an experience and understanding technology which gathers expertise from a database using the Decision Tree (DT) algorithm. The PFDT method is essentially a form of machine learning or artificial intelligence [30]. Mostly bulk of the DT's mechanisms	SVM	99%	of labelled data in
for a hyperplane that can distinguish between the two classes. Kernel-based methods are built on the principle of learning a linear decision function in the feature space where data points are implicitly mapped to using a kernel function [29]. Th most critical issue that influences the empirical performance of kernel-based algorithms is kernel selection (i.e., picking a functional form and its parameters), which is commonly done using a cross-validation technique. PFDT is an experience and understanding technology which gathers expertise from a database using the Decision Tree (DT) algorithm. The PFDT method is essentially a form of machine learning or artificial intelligence [30]. Mostly bulk of the DT's mechanisms			
Kernel-based methods are built on the principle of learning a linear decision function in the feature space where data points are implicitly mapped to using a kernel function [29]. Th most critical issue that influences the empirical performance of kernel-based algorithms is kernel selection (i.e., picking a functional form and its parameters), which is commonly done using a cross-validation technique. PFDT is an experience and understanding technology which gathers expertise from a database using the Decision Tree (DT) algorithm. The PFDT method is essentially a form of machine learning or artificial intelligence [30]. Mostly bulk of the DT's mechanisms			primary role is to look
function in the feature space where data points are implicitly mapped to using a kernel function [29]. Th most critical issue that influences the empirical performance of kernel-based algorithms is kernel selection (i.e., picking a functional form and its parameters), which is commonly done using a cross-validation technique. PFDT is an experience and understanding technology which gathers expertise from a database using the Decision Tree (DT) algorithm. The PFDT method is essentially a form of machine learning or artificial intelligence [30]. Mostly bulk of the DT's mechanisms			
space where data points are implicitly mapped to using a kernel function [29]. Th most critical issue that influences the empirical performance of kernel-based algorithms is kernel selection (i.e., picking a functional form and its parameters), which is commonly done using a cross-validation technique.LearningPFDT is an experience and understanding technology which gathers expertise from a database using the Decision Tree (DT) algorithm. The PFDT method is essentially a form of machine learning or artificial intelligence [30]. Mostly bulk of the DT's mechanisms			
Bayesian Multiple Kerel 92.18% Bayesian Multiple Kerel 92.18% Learning 92.18% kernel selection (i.e., picking a functional form and its parameters), which is commonly done using a cross-validation technique. PFDT is an experience and understanding technology which gathers expertise from a database using the Decision Tree (DT) algorithm. The PFDT method is essentially a form of machine learning or artificial intelligence [30]. Mostly bulk of the DT's mechanisms			
Bayesian Multiple Kerel92.18%issue that influences the empirical performance of kernel-based algorithms is kernel selection (i.e., picking a functional form and its parameters), which is commonly done using a cross-validation technique.LearningPFDT is an experience and understanding technology which gathers expertise from a database using the Decision Tree (DT) algorithm. The PFDT method is essentially a form of machine learning or artificial intelligence [30]. Mostly bulk of the DT's mechanisms			space where data points are implicitly mapped to using a kernel function [29]. The
Bayesian Multiple Kerel 92.18% kernel selection (i.e., picking a functional form and its parameters), which is commonly done using a cross-validation technique. Learning PFDT is an experience and understanding technology which gathers expertise from a database using the Decision Tree (DT) algorithm. The PFDT method is essentially a form of machine learning or artificial intelligence [30]. Mostly bulk of the DT's mechanisms			
Learning picking a functional form and its parameters), which is commonly done using a cross-validation technique. PFDT is an experience and understanding technology which gathers expertise from a database using the Decision Tree (DT) algorithm. The PFDT method is essentially a form of machine learning or artificial intelligence [30]. Mostly bulk of the DT's mechanisms			1 1 0
Learning cross-validation technique. PFDT is an experience and understanding technology which gathers expertise from a database using the Decision Tree (DT) algorithm. The PFDT method is essentially a form of machine learning or artificial intelligence [30]. Mostly bulk of the DT's mechanisms	Bayesian Multiple Kerel	92.18%	
technique. PFDT is an experience and understanding technology which gathers expertise from a database using the Decision Tree (DT) algorithm. The PFDT method is essentially a form of machine learning or artificial intelligence [30]. Mostly bulk of the DT's mechanisms			
PFDT is an experience and understanding technology which gathers expertise from a database using the Decision Tree (DT) algorithm. The PFDT method is essentially a form of machine learning or artificial intelligence [30]. Mostly bulk of the DT's mechanisms	Learning		
from a database using the Decision Tree (DT) algorithm. The PFDT method is essentially a form of machine learning or artificial intelligence [30]. Mostly bulk of the DT's mechanisms			
using the Decision Tree (DT) algorithm. The PFDT method is essentially a form of machine learning or artificial intelligence [30]. Mostly bulk of the DT's mechanisms			
of machine learning or artificial intelligence [30]. Mostly bulk of the DT's mechanisms			
learning or artificial intelligence [30]. Mostly bulk of the DT's mechanisms			using the Decision Tree (DT) algorithm. The PFDT method is essentially a form
			overlook effective
			automatic knowledge acquisition, that can be expedited by using a modular hybrid
PFDT 94% clustering	PFDT	94%	
technique. On both ends, i.e., knowledge acquisition and efficient knowledge			technique. On both ends, i.e., knowledge acquisition and efficient knowledge

e-ISSN: 2319-8753, p-ISSN: 2347-6710 www.ijirset.com | Impact Factor: 8.118



Volume 11, Issue 11, November 2022

DOI:10.15680/IJIRSET.2022.1111030

	base creation, hybridization is essential. The PFDT central database is built by considering contingencies in a given set of operating eventualities.
--	--

IV. RESEARCH GAPS

Despite the intriguing maneuvering that occurred in the acquisition of MLTs for stability and security of power system research, many concerns remain unresolved. MLT prognostication and perceptual accuracy are known to be influenced by the quality and amount of the dataset and test systems employed. Academics and researchers have been compelled to lean on generated datasets, open-source datasets, and the building of modular functional prototypes due to a shortage of genuine power system statistics through actual power stations and peripherals, which has revealed errors in prognostication and classifications. Besides from the number of input samples, parameter modification is another major challenge unique to applications of machine learning. MLT approaches require a certain degree of maestro interface and can be time intensive owing to stringent processes used in tweaking the factors in order to achieve the desired results. Due to congestion, dysfunction, or indeed assault throughout the real world, measurements aren't always accessible. Moreover, using MLT's oriented stability strategies could have been a massive issue, exhibiting a unique approach to dealing with the situation of offline training and assessment procedures. For offline classifier training, most previous research has relied on static post-fault power flows. Modern electrical systems, on the other hand, are well renowned for their robustness, and they have been exposed to a number of parameters in addition to controlling, preserve, and reinstate the schemes, especially after one rupture.

V. FUTURE SCOPE

There have been several innovations in stability simulation software and technology that are both dependable and efficient, as well as methodologies and software for database development and maintenance with in the area of machine learning, substantial progress has been made throughout the following four years. The above breakthroughs would help machine learning architectures with voltage safety and transient stability applications in the foreseeable, yet they are expected to be pragmatic. The first two chapters try to demonstrate the applicability of this method by discussing past and prospective research projects in full. In the area of voltage safety, we believe database synthesis has already been established, and also that ability to adequately tools can be used as blueprints for forthcoming service software platforms. Researchers consider that significant problems concerning impartial parameter estimation for representative sample, as well as diversification of uncertain "hidden" characteristics like load simulation, have indeed been addressed. On the contrary, the creation of a sufficiently big database and modelling of the accompanying disruptions are heavily reliant on the presence of trustworthy and concurrently valid simulation methodologies created concurrently with this research effort. Verification of safety standards and marginal computations, in particular, can be facilitated by using the enormous number of diverse examples in our database. Ultimately, the power modelling approach must have been précised enough to allow for practical voltage safety analyses. In short, it has been proved that very large datasets may be generated for voltage safety assessments. The potential of decision trees, on the other hand, has been proved in prior research. We will first revert to our prior focus on preventative sensible assessment in order to analyze safety information based on the usual pre-failure operating parameters in our future research on voltage safety. It will help to compare the information to what we already know and gain extra reassurance. In light of this, we assume that optimal load power margin usage can provide a very comprehensive and robust safety criterion while also allowing for extensive multi-event analysis. The next step in the research will be to compare the standard and preventative models found in the context of emergency detection in a systematic way. Identifying the amount to which variable time delays and ensure load conduct can lead to a fuzziness of the kingdom of emergency security boundaries will be a major challenge. These considerations must be factored into the modelling process in order to avoid overestimating the resulting criteria. Remember that our computing device learning approach's potential to take this modelling uncertainty into account while establishing protection standards is a very unique feature.

VI. CONCLUSION

Our experts have always been concerned with the security and stability of power systems, especially when it comes to operation and control. In the world, it has been clearly established that the security, control, and monitoring of power systems must be strengthened, taking into account past experiences. Power system operators must be well known and

e-ISSN: 2319-8753, p-ISSN: 2347-6710 www.ijirset.com | Impact Factor: 8.118



Volume 11, Issue 11, November 2022

| DOI:10.15680/IJIRSET.2022.1111030 |

time about the recognition of attacks, potential intrusion, disturbance and has to be aware why the situation happening in power system. The consideration of conventional method shows blackness in context of resiliency and efficiency as well as incorporating ongoing and prospective power network advancements. To look out for those problems, in this we seen most recent machine learning techniques-based approaches for the intimidation of power system like disturbance occur in power system, threats and vulnerabilities to the power system or transient and voltage or static security assessment. The powerful learning capability with the experience of machine learning provides for better resilience and instrument of power system depends on the data provided. In this work present novel methods by using machine learning techniques provides a best model from MLT based on its performance with high accuracy against the threats to power system. Clearly, machine learning technologies can provide useful knowledge in the context of security for a variety of challenges and scenarios. These methods are more systematic and simpler to use, making them more trustworthy and powerful. With today's computing infrastructures and these approaches, it's possible to perform thousands of real-time security estimations in a matter of days to weeks.

Abbreviation		
ELM	Extreme learning machine	
SLFN	Single layer neural feed-forward network	
FFBP	Feed forward back propagation	
KNN	K-Nearest Neighbor	
NNRW	Neural network with random weight	
BP	Back propagation	
ANN	Artificial neural network	
QPP	Quadratic programming problems	
SVM	Support vector machine	
TSVM	Twin convolution support vector machine	
DT	Decision Tree	
DBN	Deep belief network	
PFDT	Probabilistic fuzzy decision tree	

Despite the fact that increasing unpredictability is putting economic and environmental strain on power system engineers, most methodologies are providing new perspectives on the difficulty of considering as well as maintaining forthcoming power system reliability at such an adequate degree. We discuss the approach used and its correctness, as well as the future direction of the most recent advancements in machine learning technology apps for power system security and stability.

REFERENCES

[1] Mohammadreza Janghorbani1, Shahram Javadi, Seyed Mohammad Shariatmadar, Vahid Amir, and Sayyed Mahmoud Athari Esfahani, "Electrical Power Systems Operation and Control," *Proceeding of Research Gate*, 2015.

[2]X. Wang, X. Luo, M. Zhang, and X. Guan, "Distributed detection and isolation of false data injection attacks in smart grids via nonlinear unknown input observers," *International Journal Electrical Power Energy System*, vol. 110, pp. 208–222, Sep. 2019.

[3]J. Zhang and X. Wang, "Quickest detection of time-varying false data injection attacks in dynamic linear regression models," 2018, arXiv:1811.05423. [Online]. Available: <u>http://arxiv.org/abs/1811.05423.</u>

[4]Y. Huang, H. Li, K. A. Campbell, and Z. Han, "Defending false data injection attack on smart grid network using adaptive CUSUM test," in Proc. 45th Annu. Conf. Inf. Sci. Syst., Mar. 2011, pp. 1–6.

[5] Z. Bie et al., "Battling the extreme: A study on the power system resilience," *Proceedings of the IEEE*, vol. 105, no. 7, pp. 1253–1266, 2017.

よう は IJIRSET | e-ISSN: 2319-8753, p-ISSN: 2347-6710| <u>www.ijirset.com</u> | Impact Factor: 8.118|

Volume 11, Issue 11, November 2022

| DOI:10.15680/IJIRSET.2022.1111030 |

[6] N. Balu et al, (1992). "On-line power system security analysis," *Proceedings of the IEEE*, vol. 80, (2), pp.262-282, February 1992.

[7] Jian Xie, Inalvis Alvarez-Fernandez, and Wei Sun, "A Review of Machine Learning Applications in Power System Resilience," *Proceedings of the IEEE Xplore*, 2020.

[8]Shiwani Rai, Sudeshna Ghosh, D. Suresh Babu, P.S. Venkataram and M.S. Nagaraja, "Line congestion relief using UPFC," *IEEE International Conference on Power, Energy and Control*, Sri Rangalatchum Dindigul, India, pp. 58-63, 6-8 Feb. 2013.

[9] G. Huang et al., "System resilience enhancement: Smart grid and beyond," Frontiers of Engineering Management, vol. 4, no. 3, pp. 271–282, 2017.

[10] Heilbronn, B., and Pruvot, P. (1994) Machine learning, neural networks and statistical pattern recognition for voltage security: a comparative study, Engineering Intelligent Systems for Electrical Engineering and Communications, Vol. 2 No 4, pp 233-245.

[11] Neal Balu, Timothy Bertram, and Anjan Bose, "On-Line Power System Security Analysis," *Proceedings of the IEEE*, Vol. 80, No. 2, February 1992.

[12] Dong Xie, Dajin Zang, and Peng Gao, "Research on Stability of the Power System," *IOP Conf. Series: Earth and Environmental Science* 81 (2017) 012-163.

[13]L. Zifeng and M. Yong, "On-line dynamic security monitoring of power systems based on SMES," in 2002 *International Conference on Power System Technology Proceedings*, vol. 2, Kunming, 2002, pp. 1218–1222.

[14]Y. Wang, and P. Xu, "A comprehensive on-line voltage stability assessment method based on continuation power flow," *in Proc. IEEE Int. Conf. SUPERGEN*, China, Apr. 2009, pp. 1-5.

[15] N. Amjady and M. Esmaili, "Improving voltage security assessment and ranking vulnerable buses with consideration of power system limits,"Electrical Power and Energy Systems, vol. 25, pp. 705–715, Nov. 2003.

[16] Y. Tang, "Framework of comprehensive defense architecture for power system security and stability," *Power System Technology*, vol. 36, no. 8, pp. 1–5, Aug. 2012.

[17]Y. B. Shu, Y. Tang, and H. D. Sun, "Research on power system security and stability standards," *Proceedings of the CSEE*, vol. 33, no. 25, pp. 1–8, Sep. 2013.

[18]T. Van Cutsem, C. Moisse, R. Mailhot, "Determination of secure operating limits with respect to voltage collapse", *IEEE Transactions on Power Systems*, Vol. 14, No. 1, February 1999.

[19] Yong Min, Zifeng Lin, Jiageng Qiao, and Xiaohua Jiang, "On-Line Steady State Security Assessment of Power Systems by SMES,"*Proceedings of IEEE Transactions on applied Superconductivity*, Vol. 15, No. 2, June 2005.
[20] V. Malbasa, C. Zheng, P.-C. Chen, T. Popovic, and M. Kezunovic,

"Voltage stability prediction using active machine learning," *IEEE Trans. Smart Grid*, vol. 8, no. 6, pp. 3117–3124, Nov. 2017.

[21] Yanjun Zhang, Tie Li, Guangyu Na, Guoqing Li, and Yang Li, "Optimized Extreme Learning Machine for Power System Transient Stability Prediction Using Synchrophasors," *Proceeding of Hindawi Publishing Corporation Mathematical Problems in Engineering*, Volume 2015, Article ID 529724, 8 pages.

[22]Razavi S.V., Jumaat M.Z. and Ahmed H. EI-Shafie, "Using feed-forward back propagation (FFBP) neural networks for compressive strength prediction of lightweight concrete made with different percentage of scoria instead of sand," *Proceeding of the International Journal of the Physical Sciences*, Vol. 6(6), pp. 1325-1331.

[23] Jagadeesan. D, Venu Priya. A, "Secure and Dynamic Keyword Search Technique with Knn and Lbs," *Proceeding of the International Journal of Current Engineering and Scientific Research (Ijcesr)*, Volume-5, Issue-1, 2018.

[24] Ricardo de Almeida, Yee Mey Goh, Radmehr Monfared, Maria Teresinha Arns Steiner, Andrew West, "An ensemble based on neural networks with random weights for online data stream regression,"*Proceeding in Springer*, 2019.

[25] M. Tanveer · T. Rajani · R. Rastogi · Y.H. Shao, "Comprehensive Review on Twin Support Vector Machines," *Proceeding in Research Gate*, May 2021.

[26] Amit Kumar, Shishir Kumar, "Decision Tree based Learning Approach for Identification of Operating System Processes," *Proceeding of Rsearch Gate*, Volume 13, 2014.

[27] Yara Rizk, Nadine Hajj, Nicholas Mitri, Mariette Awad, "Deep belief networks and cortical algorithms: A comparative study for supervised classification," *Proceeding of the Elsevier*, 3 March 2018.

[28]Yujun Yang, Jianping Li, and Yimei Yang, "The Research of The Fast Svm Classifier Method," *Proceeding of IEEE*, 2015.

[29] Changying Du, Changde Du, Guoping Long, Xin Jin, and Yucheng Li, "Efficient Bayesian Maximum Margin Multiple Kernel Learning," *Proceedings of Springer International Publishing*, pp. 165–181, 2016.



| e-ISSN: 2319-8753, p-ISSN: 2347-6710| <u>www.ijirset.com</u> | Impact Factor: 8.118|

Volume 11, Issue 11, November 2022

| DOI:10.15680/IJIRSET.2022.1111030 |

[30] S. R. Nandanwar, S. B. Warkad, K. M. S. Y. Konara, M. L. Kolhe, and N.P. Patidar, "Load Management for Voltage Security Using Probabilistic Fuzzy Decision Tree Method," *Proceeding of IEEE*, 2016.

BIOGRAPHY



EENA AGRAWAL received the Bachelor of Technology degree (Hons.) in electrical engineering from Government Women's Engineering College, Ajmer, Rajasthan, India in 2018. She is currently pursuing the M.Tech in Power System from Regional College for ducation, Research andTechnology, Jaipur (Rajasthan), India, Affiliated by Rajasthan Technical University Kota. Currently she is doing research in area of Power System Security, Machine Learning, Artificial Intelligence, etc.



diploma (polytechnic) **SHOYAB ALI** received the three years engineering electrical in engineering from Govt. Polytechnic College, Chittorgarh, 2009. B.Tech Rajasthan in and M.Tech degrees in electrical engineering from the Rajasthan Technical University, Kota, Rajasthan in 2012 and 2015 respectively and the Ph.D. is pursuing in electrical engineering from the Rajasthan Technical University, Kota, Rajasthan, India. He is currently working as Assistant Professor with the an Department of Electrical Engineering, Vedant College of Engineering and Technology, Bundi, Rajasthan, India. He has authored more than 15 research articles all in various Scopus indexed journals and international IEEE conferences. His research interests include improvements of power system quality, FACTS Controllers and protection algorithms using multi- resolution analysis for transmission systems. The courses taught by him include power system engineering, electrical machines, power system analysis and basic electrical engineering.



Dr. Pramod Sharma B.E, M.Tech., Ph.D, the Principal of Regional College for Education Research and Technology, Jaipur. An Eminent Personality with a distinguished experience of 2.3 decades in Teaching and Administration at various levels. He has published a large number of technical papers and participated in National and International conferences in India. The man Of thirst for knowledge short-term programmes sponsored by has organized and attended many AICTE and had Patents registered too. His research interests are wireless sensor and actuator network, low power wide area networks, reverse engineering and engineering education. He participated in the formulation of multidisciplinary R&D manv large and successful proposals (as Principal Investigator or main author/contributor).





Impact Factor: 8.118





INTERNATIONAL JOURNAL OF INNOVATIVE RESEARCH

IN SCIENCE | ENGINEERING | TECHNOLOGY





www.ijirset.com